


# More Precision.

### confocalDT IFD2411 // Compact confocal measuring system



## Compact confocal measuring system for industrial series applications confocalDT IFD2411



#### Most compact design with highest performance and integrated Industrial Ethernet

The compact confocal IFD2411 measuring system is a factorycalibrated measuring system for industrial series applications. As well as displacement and distance measurements, the system enables even thickness measurements of transparent materials. The IFD2411 confocal chromatic measuring system is a complete channel which contains a controller and an adapted sensor with measuring ranges of 1 mm, 2 mm, 3 mm and 6 mm.

The confocal controller is now even smarter - thanks to the integrated Industrial Ethernet interface, you integrate the full sensor performance directly into your PLC. You benefit from real-time data without time delay and with reduced installation effort.

In Ethernet mode, the IFD2411 can be set via the intuitive web interface. Industrial Ethernet ensures that the settings are automatically applied to the PLC environment. This eliminates time-consuming setting efforts in the programming environment.

#### Fast, precise and robust

An adjustable measuring rate of up to 8 kHz and submicrometer resolution down to 12 nm make the IFD2411 suitable for numerous measurement tasks. The active exposure regulation of the CCD line enables fast and reliable measurements on varying surfaces.

Thanks to its extremely compact design and its robust IP40 aluminum housing, the controller of the IFD2411 measuring system can be integrated in almost all existing plants and systems. Integrated DIN rail mounting enables fast installation in the control cabinet.

Due to its favorable price/performance ratio, this measuring system is ideal for series applications.



Simple parameter set up via integrated web interface



IFC2411 controller with compact design for easy integration into control cabinets.



Displacement and distance measurements in 3D printing machines



Measurement of electronic components in coordinate measuring machines

Model		IFD2411-1	IFD2411-2	IFD2411/90-2	IFD2411-3	IFD2411-6
Measuring range Minin	Distance num thickness	1.0 mm	2.0	mm	3.0 mm	6.0 mm
Start of measuring range	approx.	15 mm	14 mm	9.6 mm 1)	25 mm	35 mm
	static <sup>2)</sup>	< 12 nm	< 4	0 nm	< 40 nm	< 80 nm
Resolution	dynamic 3)	< 50 nm	< 125 nm < 125 nm		< 125 nm	< 250 nm
Measuring rate		continuously adjustable from 100 Hz to 8 kHz				
Linearity 4)	Distance	$<\pm0.5\mu{ m m}$	$.5\mu m$ < $\pm 1.0\mu m$ < $\pm 1.5\mu m$ < $\pm 3.0\mu m$			$<\pm$ 3.0 $\mu$ m
	Thickness	< ±1.0 µm	< ±2.0 µm		$<\pm3.0\mu{ m m}$	< ±6.0 µm
Multi-layer measurement		1 layer				
Light source		internal white LED				
No. of characteristic curves		up to 10 characteristic curves for different sensors per channel, selection via table in the menu				
Permissible ambient light 5)		30.000 lx				
Light spot diameter		12 <i>µ</i> m	10	μm	18 <i>µ</i> m	24 <i>µ</i> m
Max. measuring angle <sup>6)</sup>		$\pm 25^{\circ}$	±	12°	$\pm 19^{\circ}$	±10°
Numerical aperture (NA)		0.45	0	.25	0.35	0.18
Min. target thickness 7)		0.05 mm	0.1	mm	0.15 mm	0.3 mm
Target material		reflective, diffuse as well as transparent surfaces (e.g. glass)				
Synchronization		yes				
Supply voltage		24 VDC ±10 %				
Power consumption		< 7 W (24V)				
Signal input		sync-in / trig-in; 1x encoder (A+, A-, B+, B-, index)				
Digital interface		EtherCAT / RS422 / Ethernet (for parameter setting)				
Analog output		Current: 4 20 mA; voltage: 0 5V & 0 10 V (16 bit D/A converter)				
Digital output		sync-out				
	Optical	pluggable optical fiber via E2000 socket, length 2 m 50 m, min. bending radius 30 mm				
Connector	Electrical	3-pole supply terminal block; 5-pole I/O terminal block (max. cable length 30 m); 17-pin M12 plug for RS422, analog and encoder; RJ45 socket for Ethernet (out) / EtherCAT (in/out) (max. cable length 100 m)				
Mounting		free-standing, DIN rail mounting				
<b>T</b> .	Storage	-20 +70 °C				
Temperature range	Operation	Sensor: +5 +70 °C; Controller: +5 +50 °C				
Shock (DIN EN 60068-2-27)		15 g / 6 ms in XYZ axis, 1000 shocks each				
Vibration (DIN EN 60068-2-6	õ)	2 g / 20 500 Hz in XYZ axis, 10 cycles each				
Protection class (DIN EN 60529)	Sensor	IP64				
	Controller	IP40				
Material		Aluminum				
Weight	Sensor	approx. 100 g	approx. 20 g	approx. 30 g	approx. 100 g	approx. 100 g
	Controller			approx. 335 g		
No. of measurement channels <sup>8)</sup>		1				
Control and indicator elements		Multifunction button: interfaces selection, two adjustable functions and reset to factory settings after 10 s; 4x color LEDs for Intensity, Range, RUN and ERR				

FSO = Full Scale Output

<sup>1)</sup> Start of measuring range measured from sensor axis

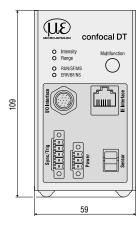
<sup>2)</sup> Average from 512 values at 1 kHz, in the mid of the measuring range onto optical flat
 <sup>3)</sup> RMS noise relates to mid of measuring range (1 kHz)
 <sup>4)</sup> All data at constant ambient temperature (25 ±1 °C) against optical flat; specifications can change when measuring different objects.

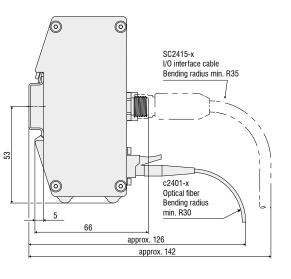
5) Illuminant: light bulb

<sup>®</sup> Maximum measuring angle of the sensor that produces a usable signal on reflecting surfaces. The accuracy decreases when approaching the limit values.

 $^{\prime\prime}$  Glass sheet with refractive index n = 1.5 in midrange

<sup>8)</sup> No loss of intensity and linearity due to two synchronous measurement channels



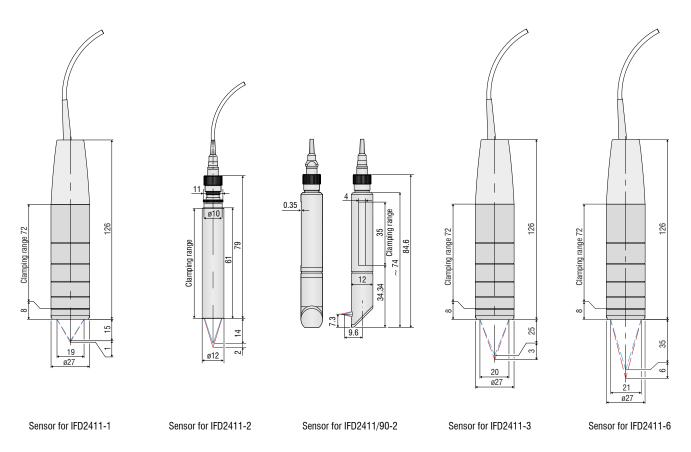


SC2415-x/OE					
	static R35				
Minimum bending radius (mm)	dynamic R70				
~ /	drag chain R83				
Length	3 m/6 m/9 m/15 m				

C2401-x				
Minimum bending	static R30			
radius (mm)	dynamic R40			
Length	2 m 50 m			

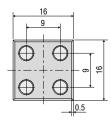
Dimensions in mm, not to scale.

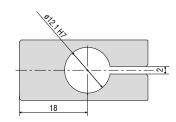
#### Dimensional drawings of sensors

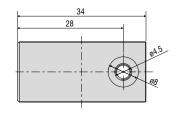


#### Accessories: Sensor mounting adapter

MA2404-12 for IFD2411-2 and IFD2411/90-2 sensors (consisting of mounting block and mounting ring)

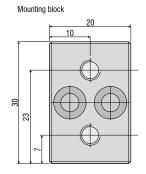


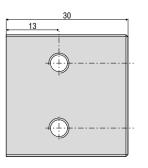


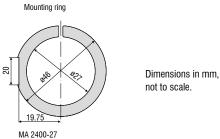


#### Accessories: Sensor mounting adapter

MA2400 for IFD2411-1, IFD2411-3 and IFD2411-6 sensors (consisting of mounting block and mounting ring)







MA 2400-27 for sensors IFD2411-1/ IFD2411-3 / IFD2411-6



MICRO-EPSILON Headquarters Koenigbacher Str. 15 · 94496 Ortenburg / Germany Tel. +49 (0) 8542 / 168-0 · Fax +49 (0) 8542 / 168-90 info@micro-epsilon.com · **www.micro-epsilon.com**